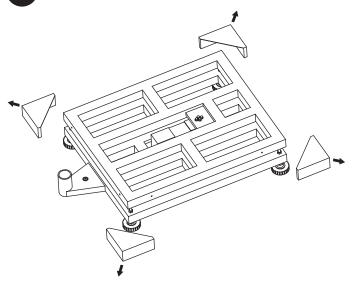
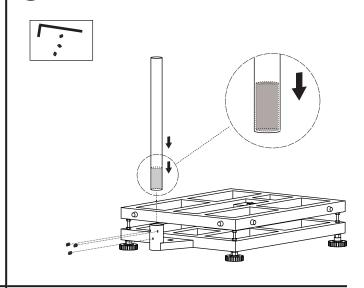


## **DEFENDER™ 2000 SERIES SCALES AND F-SERIES BASES**

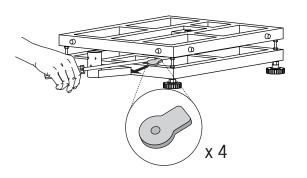
## **Assembly Instructions**(Refer to Instruction Manual for operating instructions)

Remove 4 corner protection inserts. 4 Install Column.

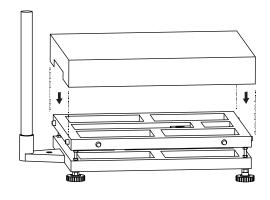




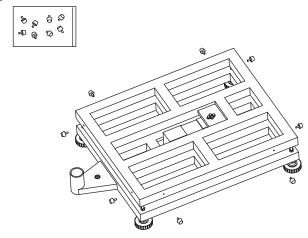
Remove Load Cell protection bolt and nut.



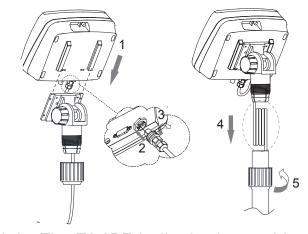
5 Install pan.



Install 8 side bumpers.



For complete Scales: Install Indicator 6 onto Column.



Note: The T24PE Indicator is used in these instructions.

